

Data Sheet SMI-1027-TW-5V-R

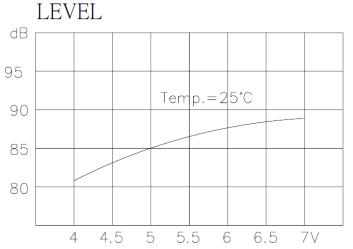
Features:

5Vdc, 2700Hz magnetic indicator

Specifications

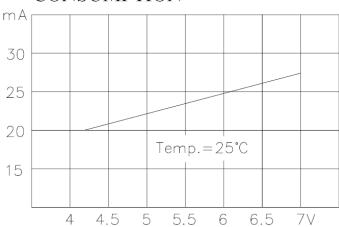
Parameters	Values	Units	
Rated Voltage	5	VDC	
Operating Voltage Range	4 ~ 7	VDC	
Current Draw at Rated Voltage (Max)	30	mA	
Minimum SPL @ 10cm	80 (typical 85)	dBA	
Resonant Frequency	2700 ±200	Hz	
Tone or Pulse Rate	Continuous Tone	-	
Housing Material	PPS	-	
Terminal Material	Tin Plated Brass	-	
Weight	1.5	Grams	
MSL Level	2a	30C/60% RH, 4 weeks floor life	
Acceptable Soldering Methods	Reflow Solder	See page 2 for details	
Environmental Compliances	RoHS/REACH	-	
Storage Temperature	-40~+85	°C	
Operating Temperature	-40~+85	°C	

Typical SPL and Current Draw Based on VDC Input



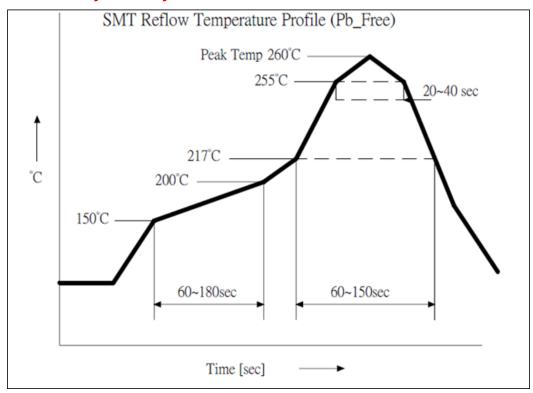
VOLTAGE-SOUND PRESSURE

VOLTAGE-CURRENT CONSUMPTION



Recommended Soldering Procedure

One Reflow Cycle Only

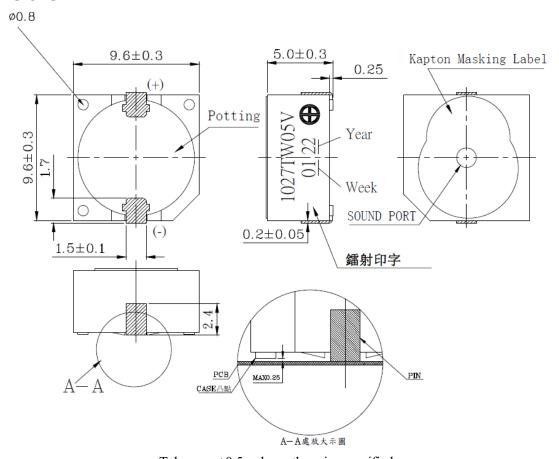


Reliability Testing

Type of Test	Test Specifications		
High Temperature Test	96 hours at +85°C		
Low Temperature Test	96 hours at -40°C		
	Ten 24-hour cycles consisting of the following:		
Temperature Cycle and Humidity Test	+85°C a,b:90~98%RH c:80~98%RH +25°C 3hrs 12±0.5hrs 3hrs c 24hours		
	1. Continuous life test -		
	The part shall be subjected to 72 hours at +70°C with		
	12VDC applied.		
	2. Intermittent life test -		
	A duty cycle of 1 minute on, 1 minute off, a minimum of		
	10000 times at room temp. (25±10°C) with 12.0VDC		
Operating Life Test	applied.		

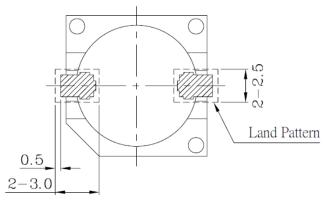
After testing, the part shall be without any degradation in appearance or performance except SPL. After 4 hours at +25°C, the SPL shall measure ± 10 dBA compared to initial measurement.

Dimensions



Tolerance ± 0.5 unless otherwise specified

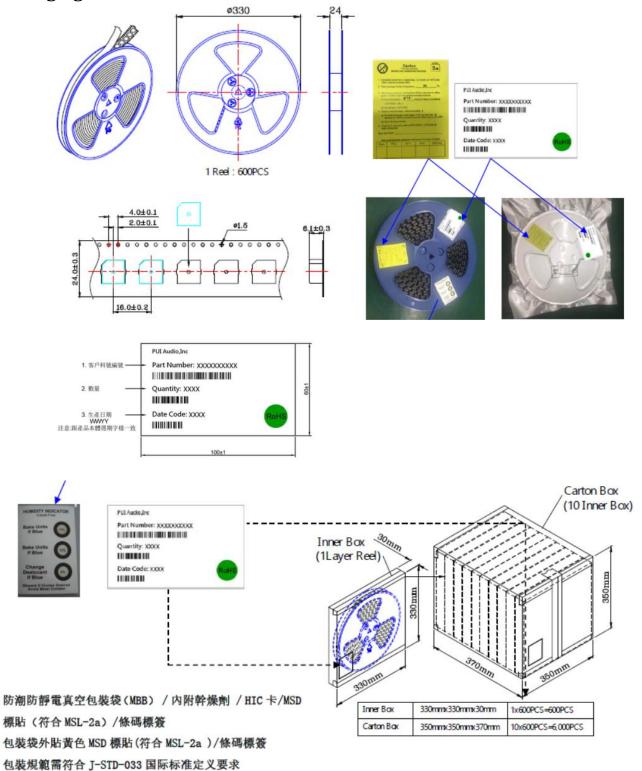
Suggested Land Pattern*



*This land pattern is advisory only and its use or adaptation is entirely voluntary. PUI Audio disclaims all liability of any kind associated with the use, application, or adaptation of this land pattern.

©2022, PUI Audio Inc.

Packaging



This document contains data proprietary to PUI Audio Inc. Any use or reproduction, in any form, without prior written permission of PUI Audio Inc. is prohibited.

©2022, PUI Audio Inc.

Specifications Revisions

Revision	Description	Date
A	Released from Engineering	11/11/2014
В	Updated Drawing	11/8/2022
С	Add MSL information and update packaging	3/27/2023

Note:

- 1. Unless otherwise specified:
 - A. All dimensions are in millimeters.
 - B. Default tolerances are ± 0.5 mm and angles are $\pm 3^{\circ}$.
- 2. Specifications subject to change or withdrawal without notice.