This document contains data proprietary to PUI Audio Inc. Any use or reproduction, in any form, without prior written permission of PUI Audio Inc. is prohibited. ©2023, PUI Audio Inc.



Data Sheet

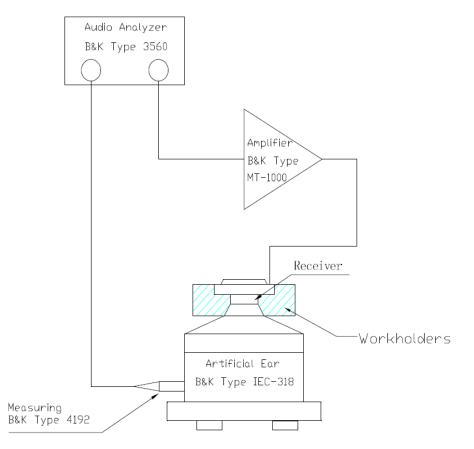
AR03032MR-R

### **Specifications**

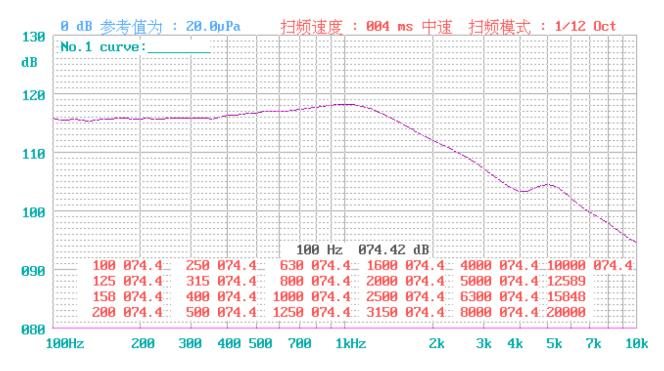
Parameters	Values	Units	
Rated Input Power	20	mWatts	
Max Input Power	30	mWatts	
Impedance	32 ± 15%	Ohms	
Sensitivity (SPL @ 1kHz)	115 ± 3	dB Pa/V	
Frequency Range	60 ~ 10,000	Hz	
Magnet Material	NdFeB	-	
Diaphragm Material	Mylar	-	
Weight	5.8	Grams	
Environmental Compliances	ROHS/REACH	-	
Polarity	When positive voltage is applied to the positive terminal, the diaphragm will move outward	-	
Buzz, Rattle, etc.	Must be normal at sine wave between 60 ~10k Hz	-	
Operating Temperature	-20 ~ +60	°C	
Storage Temperature	-30 ~ +60	°C	

This document contains data proprietary to PUI Audio Inc. Any use or reproduction, in any form, without prior written permission of PUI Audio Inc. is prohibited. ©2023, PUI Audio Inc.

### Measurement Method (measured with 1mW)



# Frequency Response (measured at 0.8 Vrms)



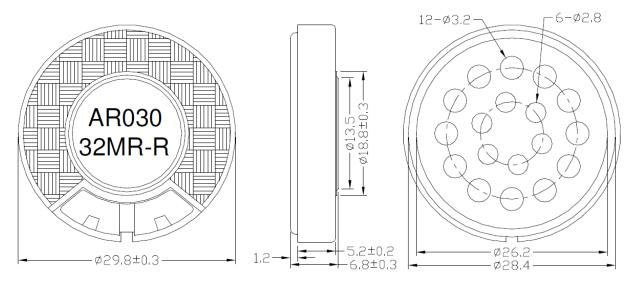
#### www.puiaudio.com

Type of Test	Test Specifications			
High Temperature Test	96 hours at +60°C ± 2°C followed by six hours in normal room temperature			
Low Temperature Test	96 hours at -20°C ± 2°C followed by six hours in normal room temperature			
Humidity Test	48 hours at +40°C $\pm$ 2°C with relative humidity at 90~95% followed by six hours in normal room temperature			
Humidity Test				
Temperature Cycle Testing	The part shall be subjected to 5 cycles using the following procedure: T() temperature gradient:1~3 \_/min +50 \_ +25 \_ -20 \_ -20 \_ -1 cycle			
Vibration Test	Frequency 30 ± 15 Hz, Amplitude 1.5 mm for 3 Hours			
Drop Test	75 CM free falling on Concrete floor, 10 times			
Load Test and Max Power Test	White noise is applied at the speakers rated power for 96 hours at room temperature			

## **Reliability Testing**

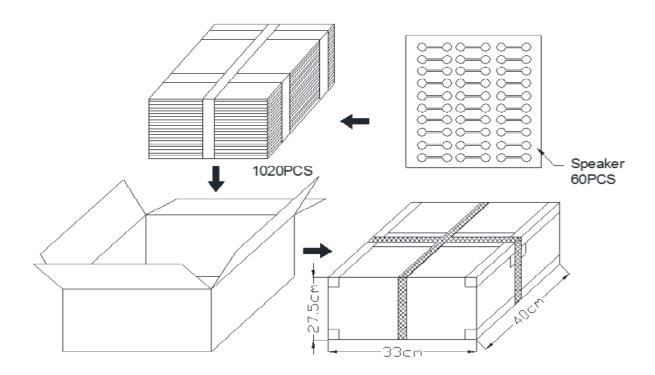
After each test, the speaker's SPL shall be ±3 dB of the original SPL

This document contains data proprietary to PUI Audio Inc. Any use or reproduction, in any form, without prior written permission of PUI Audio Inc. is prohibited. ©2023, PUI Audio Inc.



# Dimensions (Positive is the left spring contact in the suggested pad layout drawing)

## Packing



#### **Specifications Revisions**

Rev	vision	Description	Date
	А	Released from Engineering	6/24/2013

Note:

- 1. Unless otherwise specified:
  - A. All dimensions are in millimeters.
  - B. Default tolerances are  $\pm 0.5$ mm and angles are  $\pm 3^{\circ}$ .
- 2. Specifications subject to change or withdrawal without notice.