



Data Sheet

HD-EMB1104-SM-3

Features:

- Designed to be driven with 2.7 VDC
- Surface mount motor directly soldered to the PCB board
- Recommended PCB layout shown for easy implementation
- Generates 15,000 RPMs with no more than 50 dBA acoustic noise

Specifications

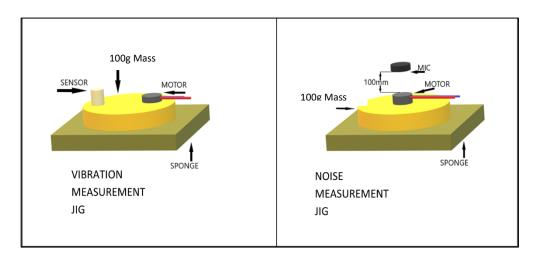
Parameters	Values	Units
Rated Voltage	2.7	V _{DC}
Starting Voltage	2.3	V _{DC}
Operating Voltage Range	2.3 ~ 3.2	V_{DC}
Direction of Rotation	CW	-
Vibration Strength	0.3	G
Terminal Resistance	40 ± 6	Ohms
Insulation Resistance	> 1M	Ohms
Rated Speed	15,000 ± 2,500	RPM (@ 2.7 V _{DC})
Rated Current (Max)	80	mA (@ 2.7 V _{DC})
Stall Current (Max)	100	mA (@ 2.7 V _{DC})
Shaft Pull Strength	> 3.0	kgf
Shaft End Play (Max)	< 0.3	mm
Mechanical Noise (Max)	50	dBA
Environmental Compliances	Rohs/reach	-
Rotating Mass	0.15 ± 10%	Grams
Actuator Mass	0.45 ± 10%	Grams
Storage Temperature	-40 ~ +85	°C
Operating Temperature	-20 ~ +70	°C

Reliability Testing

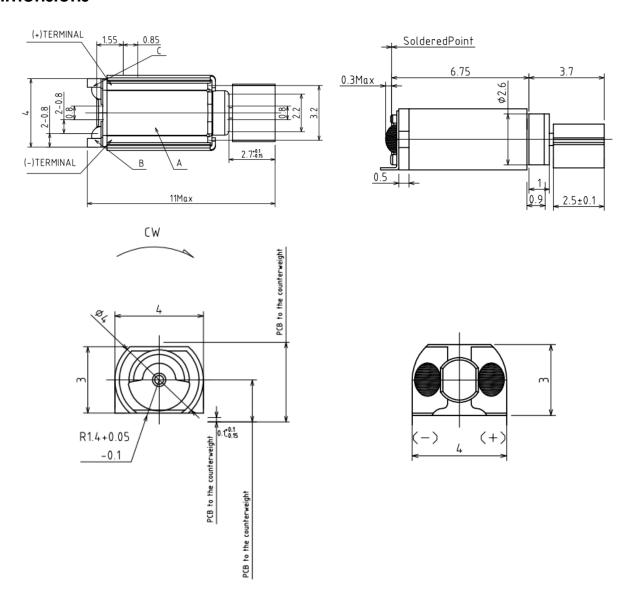
Type of Test	Test Specifications	Pass/Fail Criteria		
	Temperature: +80±2°C	After each test, motors rest for 4 hours at room		
High Temperature	Test Duration: 96 hours	temperature. After rest, the motor shall meet the		
	Temperature: -40±2°C	following initial values: 1) Rated Speed: -30%/+50% initial 2) Rated Current: ± 30% initial 3) Starting Voltage: 2.3 V _{DC}		
Low Temperature	Test Duration: 96 hours			
	Temperature: +60±2°C			
High Humidity	Humidity: 90 ~ 95 RH			
	Test Duration: 96 hours			
Humidity Cycle	1cycle 80°C,85%RH 25°C,50%RH -40°C 3h 6h 6h 3h Test Cycles: 6			
	Temperature Range: -40 <-> +80°C			
Thermal Shock	Test Duration: 30 minutes			
	Test Cycles: 50			
	Drop from listed drop height twice in ±X, ±Y, ±Z directions (12 total):			
Free Drop	Jig Mass: 100 grams (including			
ПСС БГОР	motor)			
	Drop Height: 1.5 meters			
	Test Cycles: 2 per drop axis			
	Amplitude: 1.5mm p-p			
	Frequency: 10 ~ 55 Hz			
Vibration	Cycle 10 Uz - 55 Uz - 10 Uz			
	Cycle: 10 Hz ~ 55 Hz ~ 10 Hz Test Orientation: X, Y, Z			
	Test Duration: 2 hours			
	2s 1s 1 cycle	After 100,000 cycles, the motor performance shall meet the following initial values: 1) Rated Speed: -30%/+50% initial 2) Rated Current: ± 30% initial 3) Starting Voltage: 2.3 V _{DC}		
Lifetime	Temperature: Room Temperature Test Cycles: 200,000 (@ 2.7V _{DC})	After 200,000 cycles, the motor should function.		
	Temperature: +55°C	After 53,000 cycles, the motor performance shall		
	Test Cycles: 53,000 (@ 2.7V _{DC})	meet the following initial values:		
	Temperature: -20°C Test Cycles: 53,000 (@ 2.7V _{DC})	 Rated Speed: -30%/+50% initial Rated Current: ± 30% initial 		
	-,	3) Starting Voltage: 2.3 V _{DC}		

After testing, each motor must achieve the listed Pass/Fail Criteria for the appropriate test.

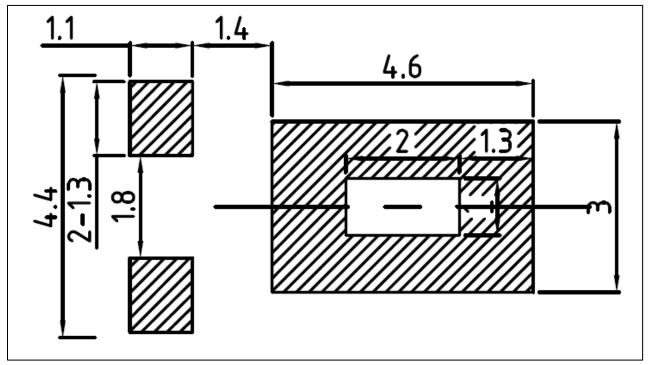
Measurement Methods



Dimensions

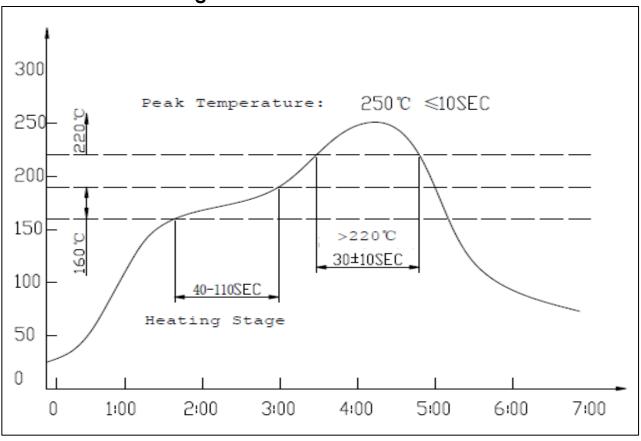


PCB Land Pattern



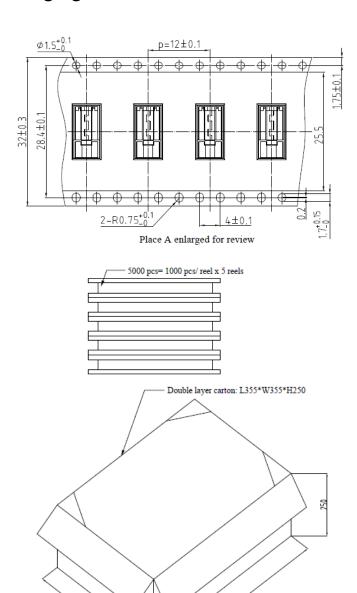
*This land pattern is advisory only and its use or adaptation is entirely voluntary. PUI Audio disclaims all liability of any kind associated with the use, application, or adaptation of this land pattern.

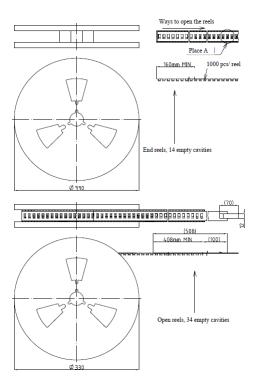
Recommend Soldering Procedure



©2022, PUI Audio Inc.

Packaging





Specifications Revisions

Revision	Description	Date
Α	RELEASED FROM ENGINEERING	02/16/2023

Note:

- 1. Unless otherwise specified:
 - A. All dimensions are in millimeters.
 - B. Default tolerances are ±0.5mm and angles are ±3°.
- 2. Specifications subject to change or withdrawal without notice.