



Data Sheet

AI-1223-TWT-5V-5-R

#### **Features:**

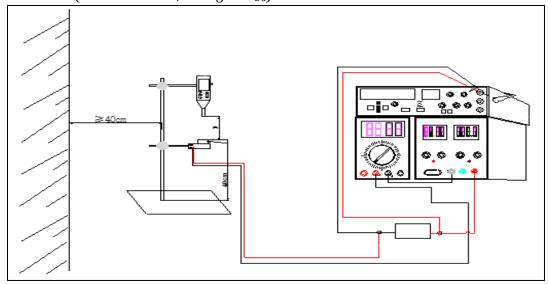
- Top-firing, thru-hole magnetic indicator
- 5 V<sub>DC</sub>, 2300 Hz resonant frequency
- Wave solder and wash allowed

**Specifications** 

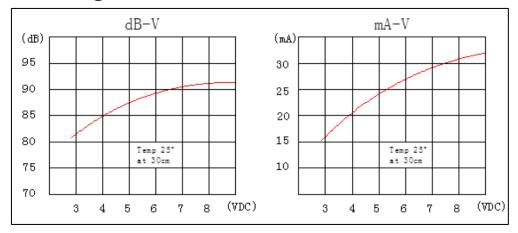
Parameters	Values	Units	
Rated Voltage	5	VDC	
Operating Voltage Range	4 ~ 7	VDC	
Current Draw at Rated Voltage	30	mA	
Minimum SPL @ 10cm	85	dBA	
Resonant Frequency	2,300±300	Hz	
Tone or Pulse Rate	Continuous	-	
Housing Material	PBT	-	
Terminal Material	Tin Plated Brass	-	
Weight	2	Grams	
Acceptable Soldering Methods	Hand Solder, Wave Solder	-	
Environmental Compliances	RoHS/REACH	-	
Storage Temperature	-30 ~ +80	°C	
Operating Temperature	-20 ~ +70	°C	

### **Measurement Method** (Temperature: 25±3°C; Relative Humidity: 60% ~ 70%)

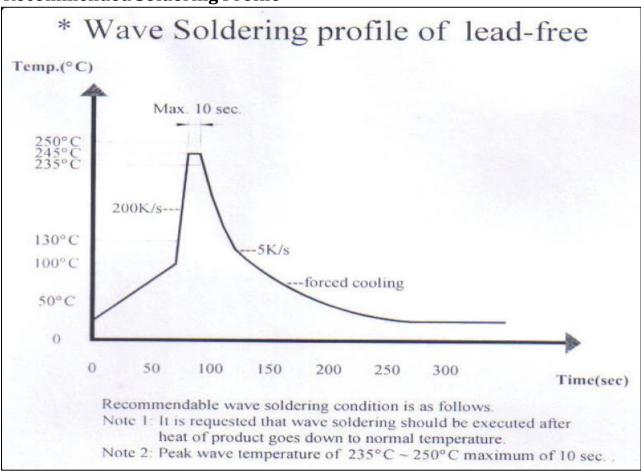
Standard test fixture (Distance: 10cm; Voltage: 5V<sub>DC</sub>)



### **Typical SPL Vs Voltage**



## **Recommended Soldering Profile**



ТҮРЕ	Temp (C)	Time(sec.)
Wave Solder	245 ± 5	Max 105
Manual Solder	$350 \pm 10$	Max 35

©2024, PUI Audio Inc.

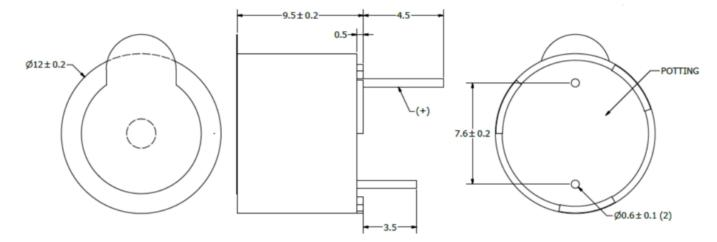
**Reliability Testing** 

Type of Test	Test Specifications		
High Temperature Test	Placed in chamber at +80±2°C for 96 hours, then rested at room temperature for 2 hours.		
Low Temperature Test	Placed in chamber at -30±2°C for 96 hours, then rested at room temperature for 2 hours.		
Humidity Test	Placed in chamber at $+40\pm2^{\circ}$ C & $90\sim95\%$ RH for 96 hours, then rested at room temperature for 2 hours.		
Temperature Cycle Testing	+60°C +25°C -20°C 0.5hr 0.25 0.5hr 0.5hr 0.5hr 0.25 Part subjected to 5 cycles of test, then rested at +25°C for 4 hours.		
Solderability Test	Lead terminals immersed in rosin for 5 seconds, then immersed in solder bath of +300±5°C for 3±1 seconds.		
Terminal Strength Test	9.8N (1.0kg) force applied to each terminal for 10 seconds in each axial direction.		
Vibration Test	Vibration applied with amplitude of 1.5mm and $10\sim55$ Hz band of vibration frequency to each direction (X, Y, Z) for 2 hours each (6 hours total).		
Drop Test	Free drop a unit from the height 75cm on to the surface of a 4cm thick hard wood board in any direction, 6 times.		

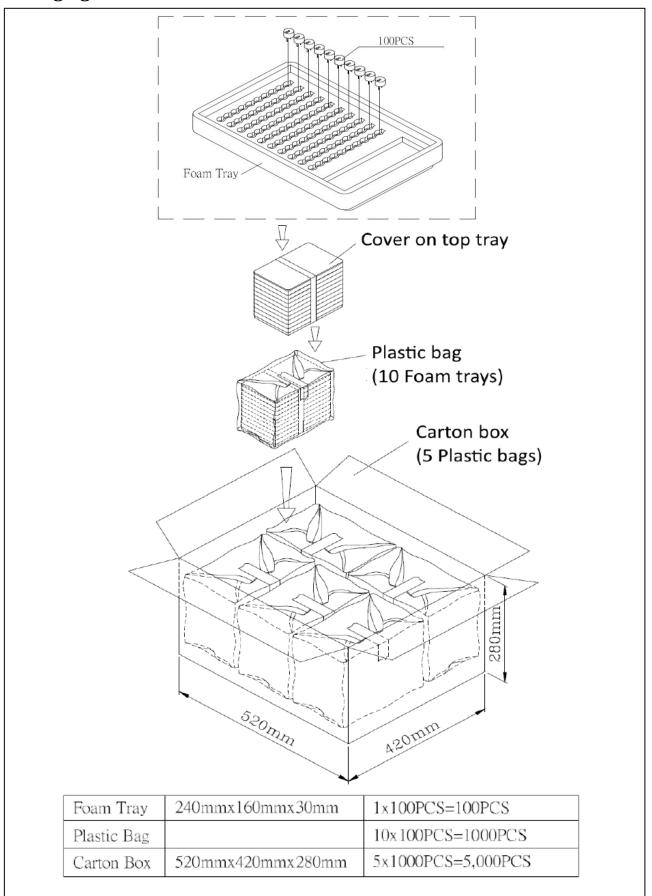
90% of lead terminals shall be wet with solder after solderability test.

Parts pass after tests, values shall be within  $\pm 10\%$  of original ones. SPL shall be within  $\pm 10$ dB.

### **Dimensions**



# **Packaging**



This document contains data proprietary to PUI Audio Inc. Any use or reproduction, in any form, without prior written permission of PUI Audio Inc. is prohibited.

©2024, PUI Audio Inc.

**Specifications Revisions** 

Revision	Description	Date	Approved
-	RELEASED FROM ENGINEERING	06/25/2014	-
Α	Update Spec Format, add Details for Reliability, Packaging, etc.	06/25/2024	ML

#### Note:

- Unless otherwise specified:

  - A. All dimensions are in millimeters.
    B. Default tolerances are ±0.5mm and angles are ±3°.
- 2. Specifications subject to change or withdrawal without notice.