

Data Sheet SMT-0830-T-HT-R

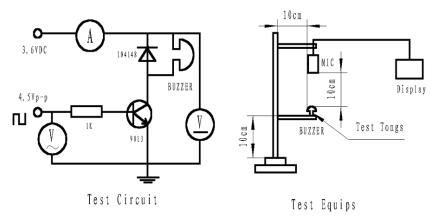
PUI Audio's **High-Temp** line of products is designed with ultra-wide operating temperatures. The **SMT-0830-T-HT-R** is designed for high output at 3000 Hz in a small package.

- 90dB output with 3.6 V0-p and 3000 Hz input
- Has a wide operating temperature range of -40°C ~ +105°C
- Only weighs 0.4 grams

Specifications

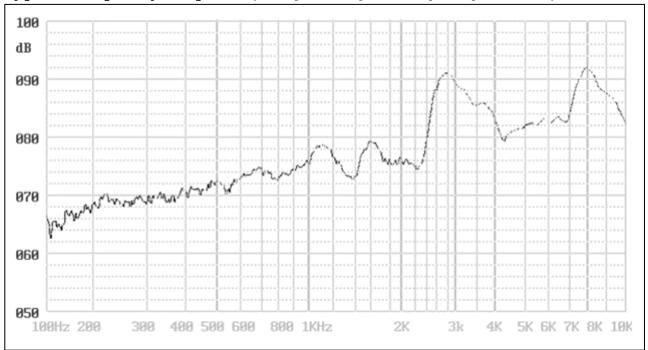
Parameters	Values	Units	
Rated Voltage	3.6	V0-p	
Operating Voltage Range	2 ~ 5	V0-p	
Current Draw at Rated Voltage	≤100	mA	
Coil Resistance	16±3	Ohms	
Minimum SPL @ 10cm	≥90	dBA	
Resonant Frequency	3000±500	Hz	
Housing Material	LCP	-	
Weight	0.4	Grams	
Acceptable Soldering Methods	Hand Solder, Reflow Solder	See page 2 for soldering information	
Environmental Compliances	RoHS/REACH	-	
Storage Temperature	-40 ~ +120	°C	
Operating Temperature	-40 ~ +105	°C	

Measurement Method (3.6V0-p, 3000Hz, 50% duty cycle square wave with a SPL meter at 10cm)

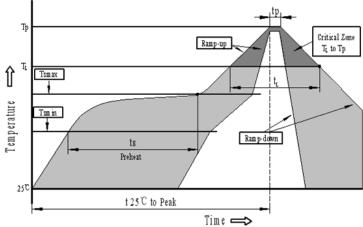


©2024, PUI Audio Inc.

Typical Frequency Response (3.6 V0-p sine-sweep with microphone spaced at 10cm)



Recommended Soldering Procedure



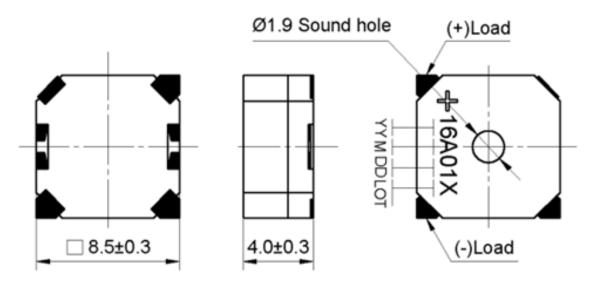
Profile Feature	Pb-Free Assembly	
Average ramp-up rate(T_L to Tp)	3℃/second max.	
Preheat		
-Temperature Min.(Ts _{min})	150℃	
-Temperature Min.(Ts _{max})	200℃	
-Temperature Min.(ts)	60∼180 seconds	
Ts_{max} to T_L		
-Ramp-up Rate	3℃/second max.	
Time maintained above:		
- Temperature(T _L)	217℃	
-Time(T _L)	60∼150 seconds	
Peak temperature(Tp)	250℃+0/-5℃	
Time within 5℃ of actual Peak temperature (tp)	6 seconds max.	
Ramp-down Rate	6℃/second max.	
Time 25℃ to Peak Temperature	8 minutes max.	

Reliability Testing

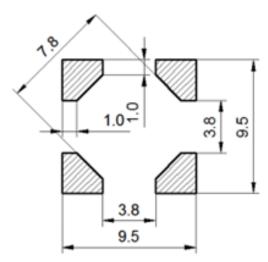
Type of Test	Test Specifications		
	The part shall be capable of withstanding a		
High Temperature Test	storage temperature of +120°C for 120 hours		
Low Temperature Test	The part shall be capable of withstanding a storage temperature of -40°C for 120 hours		
Humidity Test	40±2°C, 90∼95% RH, 120 hours		
	Total 5 cycles, 1 cycle consisting of:		
	-40±2°C, 30 minutes		
	20±5°C, 15 minutes		
	120±2°C, 30 minutes		
Temperature Cycle Testing	20±5°C, 15 minutes		
	The part shall be subjected to a vibration		
	cycle of 10Hz in a period of 1 minute. Total		
	peak amplitude shall be 1.52mm (9.3g).		
	The vibration test shall consist of 2 hours per		
	plane in each three mutually perpendicular		
Vibration Test	planes for a total time of 6 hours.		
	Sounder shall be measured after being		
	applied a shock (980m/s ²) for each three		
	mutually perpendicular directions to each of		
Shock Test	3 times by a half sine wave.		
	Dropped from 7m onto the surface of a		
	10mm thick wooden board. Applied to the		
Drop Test	top and side of the part.		

² hours after the test the part shall meet specifications without any degradation in appearance and performance except SPL shall be within $\pm 10 dB$ of the initial value.

Dimensions (Tolerance: ±0.5mm Units: mm)

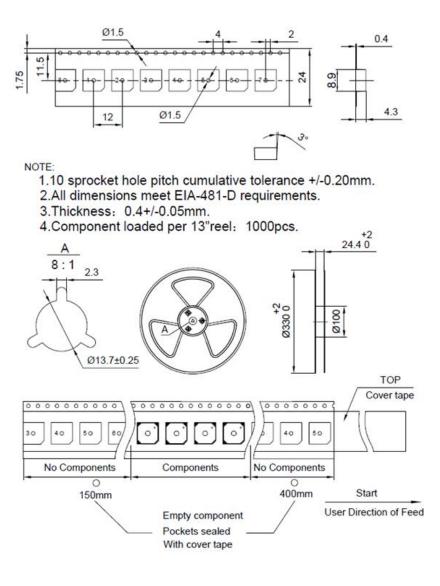


Suggested Land Pattern*



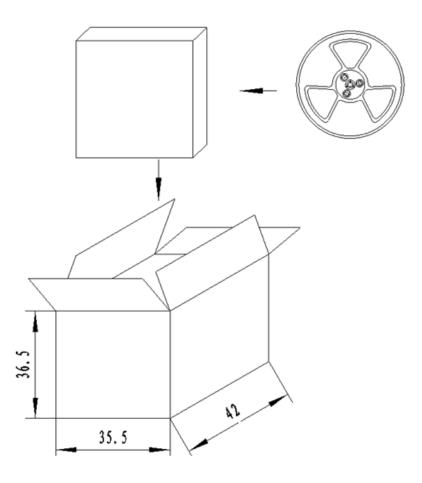
*This land pattern is advisory only and its use or adaptation is entirely voluntary. PUI Audio disclaims all liability of any kind associated with the use, application, or adaptation of this land pattern.

Packaging



©2024, PUI Audio Inc.

Packaging Cont'd



NOTES:

- 1.1000 PCS per box
- 2.Total 10 boxes per carton
- 3.Total 10000 PCS carton

Specifications Revisions

Revision	Description	Date	Approved
A	Released from Engineering	04/01/2020	

Note:

- 1. Unless otherwise specified:
 - A. All dimensions are in millimeters.
 - B. Default tolerances are ± 0.5 mm and angles are $\pm 3^{\circ}$.
- 2. Specifications subject to change or withdrawal without notice.