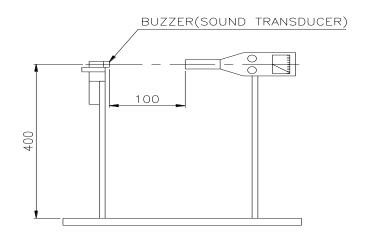


Data Sheet	SMT-0927-S-14-R
------------	-----------------

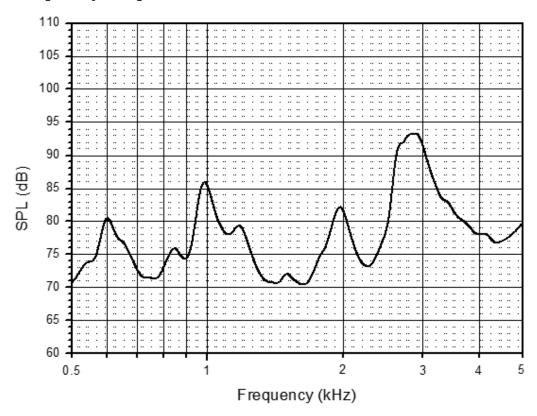
Specifications

Parameters	Values	Units
Rated Voltage	3.6	V
Operating Voltage Range	2.5 ~ 4.5	V
Current Draw at Rated Voltage	45	mA
Coil Resistance	52 ± 3.5	Ohms
Minimum SPL @ 10cm	87	dBA
Resonant Frequency	2,731	Hz
Weight	0.4	Grams
Environmental Compliances	RoHS/REACH	-
Storage Temperature	-40 ~ 85	°C
Operating Temperature	-40 ~ 85	°C

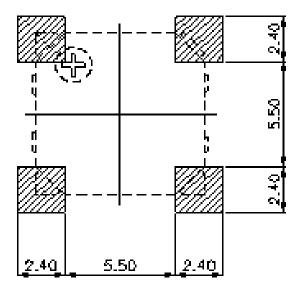
Measurement Method (Temp: $5 \sim 35$ °C; Humidity: $45 \sim 85\%$; Atmosphere: $860 \sim 1060 hPa$)



Typical Frequency Response



Recommended Land Pattern



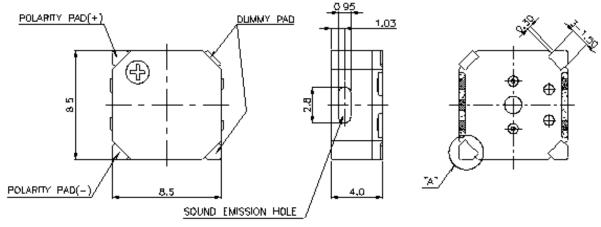
©2021, PUI Audio Inc.

Reliability Testing

Type of Test	Test Specifications			
High Temperature Test	96 hours at 85°C			
Low Temperature Test	96 hours at -40°C			
Humidity Test	12 hours at 60°C with relative humidity at 95%			
	Run the test for 5 cycles, with each cycle consisting of:			
	+3			
	+10 +70°C-0 +10			
	+20°C-5			
Temperature Cycle Testing				
	+0			
	-30°C-3			
	30min 15min 30min 15min			
	1 cycle : 90 min			
	9.3G + p-p 1.53mm			
	0.3G			
	1 0 5 5Hz			
	Make this test for the directions of X, Y and Z.			
Vibration Test	for 2 hours each (total 6 hours).			
	Fix transducer on PCB with polyester film(t=0.2mm,			
5	gross weight: 100g) and the height of 120cm on each			
Drop Test	of the six surfaces 3 times each.			

After reliability test, let rest for 2 hours before testing.

Dimensions

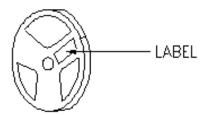


Tolerance: ±0.2mm

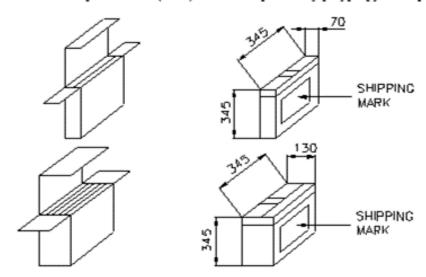
©2021, PUI Audio Inc.

Packaging

1,000 PCS per 1roll by using the tapping M/C.



2rolls or 5rolls per 1 double(thick) carton box packed by polypropylene tape.



Specifications Revisions

Revision	Description	Date
Α	Released from Engineering	7/25/2022
В	Updated Operating Temperature	4/18/2023

Note:

- 1. Unless otherwise specified:
 - A. All dimensions are in millimeters.
 - B. Default tolerances are ± 0.5 mm and angles are $\pm 3^{\circ}$.
- 2. Specifications subject to change or withdrawal without notice.