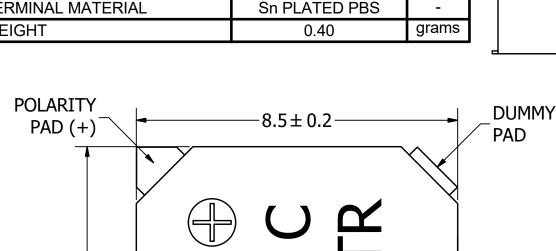


THIS DOCUMENT CONTAINS DATA PROPRIETARY TO PROJECTS UNLIMITED, INC. ANY USE OR REPRODUCTION, IN ANY FORM, WITHOUT PRIOR WRITTEN PERMISSION OF PROJECTS UNLIMITED, INC. IS PROHIBITED.

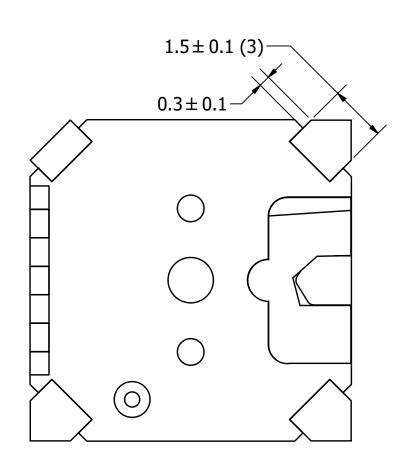
©2003, Projects Unlimited Inc.


REVISION HISTORY						
LTR	DESCRIPTION	DATE	APPROVED			
-	RELEASED FROM ENGINEERING	5/17/2006				
Α	REVISED TO INVENTOR 3-D DRAWING TEMPLATE	5/3/2010	B.R.			
В	REVISED VOLTAGE UNITS AND TERMINAL MATERIAL	2/28/2020	M.V.			



A (5:1)
B

 $-3 \pm 0.2 -$





POLARITY PAD (-)

8.5±0.2

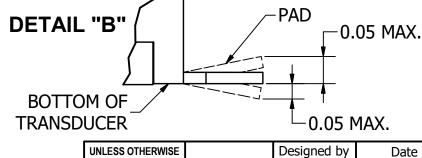
REAL COMMAN PAD DUMMY PAD (-)

8.5±0.2

POLARITY Ø1.8 SOUND EMISSION HOLE

NOTES:

- 1. ALL DIMENSIONS ARE IN MILLIMETERS.
- 2. SPECIFICATIONS SUBJECT TO CHANGE OR WITHDRAWL WITHOUT NOTICE.
- 3. THIS PART IS RoHS 2002/95/EC COMPLIANT.



UNLESS OTHERWISE SPECIFIED:	CLZE	
DIMENSIONS ARE IN MILLIMETERS,	SIZE	
TOLERANCES ARE ±0.5 AND ANGLES ARE ±3°.	A 3	
SMT-0825-T-2-R.idw		

2	n II	
	pul.	
	audio	M
\mathcal{A}	addio	inc

5/17/2006

J.D.

Checked by Date Approved by Date Drawn Date

E.P. 5/17/2006 B.R. 5/17/2006 5/3/2010

SMT-0825-T-2-R

T L CELL M L Edition

Transducer (Electro-Mech)

Sheet 1 / 1